MISSION STATEMENT

In Bowler Metcalf's published mission statement, we affirm our commitment to:

- Seamlessly integrate into the supply chain of our customers, providing the quality of goods and technical innovations which will help them to prosper with ourselves.
- Provide our employees with an environment wherein they can receive suitable training for equal opportunity advancement.
- Reduce any negative environ-mental impact caused by our manufacturing process.
- Conduct our business at the highest level of moral ethics.
- Reward our shareholders with consistent, superior growth in the earnings per share.

Directors

Executive:

Horst Werner Sass (71)!

Executive Chairman

Appointed June 1986

Michael Brain (60) BSc (Eng) *
Managing Director
Appointed January 1985

Mohamed Sharief Parker (49)#
Executive Director
Appointed May 2002

Brian James Frost (63) Bcom!*
Non Executive Director
Appointed June 1998

Administration

Secretary

Louis Vern Rowles *

1972/005921/06

Registration Number

Registered Office

Harris Drive, Ottery Cape Town, 7800 PO Box 92, Ottery 7808 **Transfer Secretaries**

Computershare Investor Services 2004 (Pty) Ltd 70 Marshall Street Johannesburg, 2000 PO Box 61051, Marshalltown, 2107

Auditors

Mazars Moores Rowland 27th Floor, 1 Thibault Square Cape Town, 8001 Bankers

First National Bank of Southern Africa Ltd

Sponsors

Arcay Moela 3 Anerley Road Parktown, 2193 **Country of Incorporation**

Republic of South Africa

! Remuneration Committee # Director of subsidiary company * Audit Committee

CONTENTS

Balance Sheets	11
Cash Flow Statements	14
Chairman's Report	5
Declaration of Dividend Notice	26
Directors' Report	9
Directors' Statement	8
Financial Highlights	2
Income Statements	12
Independent Auditors' Report	8
Members' Diary	1
Notes to the Financial Statements	15
Notice of Annual General Meeting	27
Proxy Form	29
Secretarial Certification	10
Shareholder Profile	4
Statement of changes in equity	13

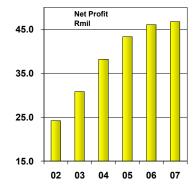
Members Diary

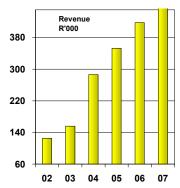
Financial Year End		30 June
Annual General Meeting		26 November
Reports		Date Published
Interim for half year		February
Preliminary profit annou	ıncement	September
Annual Report		October
Dividends	Date of Declaration	Date of payment
Interim	March	April
Final	October	October

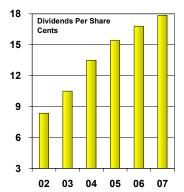
FINANCIAL HIGHLIGHTS

Years ending 30 June

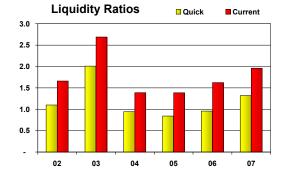
TRADING	2007	2006	2005	2004	2003	2002	2001
Revenue (R'000)	427,150	417,820	352,482	286,029	155,911	125,247	103,969
Net profit (R'000)	46,764	46,074	43,333	38,201	30,812	24,201	17,966
Growth - net profit (%)	1.5	6.3	13.4	24.4	27.3	34.7	28.0
Operating profit (R'000)	74,676	72,704	73,338	59,533	42,239	32,356	25,269
Return on capital employed (%)	16.7	20.0	22.6	24.2	26.4	26.4	24.1
Return on shareholders equity (%)	19.2	22.9	25.6	27.8	28.3	27.9	25.9
Compound growth in net profit							
- over 5 years (%)	14.1	20.7	25.3	28.0	25.3	26.2	19.5
- over 10 years (%)	20.0	20.1	26.3	24.8	25.0	28.0	30.9

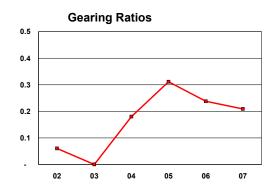






BALANCE SHEET	2007	2006	2005	2004	2003	2002	2001
Shareholders equity (R'000)	243,482	201,315	169,475	137,658	109,030	86,730	69,262
Capital employed (R'000)	280,132	229,828	191,643	158,583	116,536	91,626	74,530
Total assets (R'000)	372,153	318,946	284,827	225,206	136,510	115,609	94,705
Current ratio	2.0	1.6	1.4	1.4	2.7	1.7	1.8
Quick ratio	1.3	1.0	0.8	0.9	2.0	1.1	1.3
Gearing ratio	0.2	0.2	0.3	0.2	-	0.1	-





FINANCIAL HIGHLIGHTS - continued Years ending 30 June

SHARE FACTS	2007	2006	2005	2004	2003	2002	2001
Adjusted Headline earnings							
per share (cents)	59.2	53.6	50.6	44.2	35.5	27.9	20.7
Net asset value per share (cents)	285.3	241.8	205.5	160.0	125.5	99.8	79.7
Dividend per share	17.9	16.8	15.4	13.5	10.5	8.4	6.8
Dividend cover (times)	3.3	3.2	3.3	3.3	3.4	3.3	3.0
Compound growth in eps							
- over 5 years (%)	16.3	21.0	25.7	28.0	25.0	26.2	18.9
- over 10 years (%)	21.1	19.9	22.2	23.0	23.2	26.1	28.9
Share price (cents)	705.0	690.0	575.0	400.0	295.0	225.0	155
Price earnings ratio	11.9	12.9	11.4	9.1	8.3	8.1	7.5
Shares traded (000's)	16,262.8	11,344.0	6,032.0	5,202.0	5,747.0	9,562.0	15,254
Weighted number of shares in							
issue ('000)	87,537.0	86,794.0	86,794.0	86,763.0	86,861.0	86,861.0	86,861

Value

The difference between the net asset value per share and the closing JSE price per share



Price Earnings Ratio

Share price divided by earnings per share



TERM DEFINITIONS

Capital Employed Capital, reserves and non-current liabilities

Shareholders Equity Capital and reserves

Operating Profit Profit before tax and interest

Current Ratio Current assets to current liabilities

Quick Ratio Current assets, excluding inventories, to current liabilities

Dividends per Share Interim paid and final proposed for the year

Gearing Ratio Interest bearing debt to shareholders equity

Price Earnings Ratio Share price divided by adjusted headline earnings per share

Value The difference between the net assets value per share and the share price

Net Asset Value Total assets less current and non-current liabilities

SHAREHOLDER PROFILE

Size of Holding	No of Holders	30 June 2007 % of Holders	% of Capital		No of Holders	30 June 2006 % of Holders	% of Capital
Shareholdings							
1 - 5 000 5 001 - 10 000 10 001 - 50 000 50 001 - 100 000 100 001 and above	562 210 318 69 99	44.7 16.7 25.3 5.5 8.0	1.1 1.5 7.5 5.1 84.7		607 251 380 86 90	42.9 17.8 26.9 6.1 6.5	1.2 1.9 9.0 6.3 81.6
Total	1,258	100.0	100.0	<u>.</u>	1,414	100.0	100.0
Spread							
Public - South African Public - Non Residents Directors	1,241 13 4	98.6 1.0 0.4	62.9 0.4 36.7		1,400 10 4	99.0 0.7 0.3	59.9 0.7 39.4
Total	1,258	100.0	100.0	-	1,414	100.0	100.0
Status Dematerialised	1,076	85.5	97.6		1,222	86.4	97.4
Certificated	182	14.5	2.4	=	192	13.6	2.6
Total	1,258	100.0	100.0	=	1,414	100.0	100.0
Other Large Investors							
Board of Executors FNT Allan Gray			0.00 3.04				1.73 3.10
Escom Pension Fund			3.04 2.91				3.98
Nedbank Funds			1.49				5.01
Sanlam			3.66				1.87
Standard Bank			2.27				0.73
Past directors			8.16	-		_	7.96

There are no nominees with beneficial holdings of greater than 5% of the number of issued shares

Overview

After a tough first half, more favourable trading conditions prevailed in the second half of the financial year to June 2007 in all of the Group's continuing operations, being packaging, beverages and property. The eps decrease of 2% for the half year was improved to an eps increase of 9% for the full year, with the comparative growth in the second half of the year being 22.5%. Activity in the FMCG market was buoyant, resulting in a 14% increase in revenue for continuing operations, plastics increased by 18%, and filling by 10%.

Bowler Plastics

The first half of 2007 may well herald the bottoming out of a very tough period in rigid plastic packaging. The 2006 calendar year witnessed raw material price rises of 34% and many converters were prepared to operate on marginal costing, often below the re-investment cost of machinery, assisted by the prevailing low interest rate. An encouraging industry shift from a "revenue only" to a "profit" mentality, coupled with a minor softening in the raw material prices provided the relief to give an improved result for the second half.

The 18% growth in revenue was made up of a price increase of approximately 5%, effective in January 2007 and the balance from new business. Investment in capital equipment of R33m was primarily for increasing production facilities for PET, improvements in the printing division and new technologies. The 39% (R6m) increase in depreciation was per budget and reflects the commitment that Bowler Plastics has to maintaining a high level of appropriate production investment. Another R30m has been budgeted for capital expenditure in 2008. Cash flow from operating activities was R34m.

Quality Beverages

Quality Beverages produced sparkling results, despite the continued nationwide shortage of CO₂. The extension of the product range into water, flavoured water, powdered drinks and fruit juices proved successful and market gains were made in all of these areas. The traditional business of carbonated soft drinks under the brand names of Jive, Dixi Cola, Planet and California maintained their growth pattern excepting in Gauteng, where the severe CO₂ restrictions in the summer months resulted in a decrease in sales due to non-availability of product and budgets were not met. It is believed that this phenomenon will not be repeated in 2008. Marketing efforts in the Eastern Cape and KZN proved successful and our footprint will be expanded into these areas through 2008. R18m has been budgeted for to increase production capacities and this is expected to bring a positive return by 2009. Depreciation increased by 29%, as a result in prior years investment while interest and financial costs rose by 13% both being in line with the budget.

The Group acquired a further 25% of the Quality Beverages, effective 1st July 2006 and our holding is now 74.9%. Quality Beverages remains a fully integrated BEE company with 100% rating.

Amcos Cosmetics International

Amcos is a contract filling company, operating out of Group premises in Midrand. It was disposed of on the 1st of July 2007 to Beige Holdings Limited because the cash and manpower requirements it needed to operate profitably could be better utilized elsewhere in the Group. The sale was at net asset value and the payment was in the combination of cash and R6,5m of script in Beige Holdings and included a contract for the supply of specific product to the purchaser. The attributable loss for the 2007 year of R5,2m was taken against Group income for the year. The Amcos land and buildings remain within the Group at a book value of R18m versus a market value of R37m, leaving an imbedded but unrealized profit of R19m to offset against the attributable loss.

Properties

Fixed properties purchased and developed by the Group from time to time for operational purposes and security of tenure have proved to be a significant investment. Market related rentals are charged to operating companies. The Group currently holds 138 000m² of land with 57 000m² of improvement thereon, at a book value of R59m. The properties are encumbered to an amount of R6m. The estimated market value of the properties is R170m. The properties have not been revalued in the books by the Group.

Prospects

Indications are that the tough trading conditions of the last fifteen months are easing. The sale of Amcos will free up approximately R29m of cash in the 2008 year and, coupled with an anticipated R45m of cash generated from operations, the Group will be well positioned to take advantage of the many opportunities offered. Succession plans at Bowler Plastics have progressed well and the main stage of the transition to the new management team has been successfully completed and the process will be ongoing. A positive result is anticipated for the 2008 year.

Corporate Governance

Board of Directors:

Full details of the directorate, inclusive of remuneration and shareholdings are as set out. The executive directors meet on a weekly basis to effect management and the full board meets five times per annum. The directors retire in rotation, have no long-term contracts, are not automatically reappointed and do not participate in any share incentive scheme. A remuneration committee approves remuneration of all directors and senior management. All directors have access to the services of the company secretary and, at the company's expense, legal and financial advisors.

Internal controls and audit:

The directors are responsible for and ensure that the group maintains adequate accounting records and internal controls to reasonably assure the integrity of the financial information including the accountability of assets. The Board is responsible for the total process of risk management. All of the above processes are continuously monitored and directors and employees are required to maintain the highest ethical standards, ensuring that the businesses practices are conducted in a manner which, in all reasonable circumstances, is beyond reproach. Nothing has come to the attention of the directors or the company's advisors, or audit committee, to indicate any material breakdown in the above controls during the period under review.

King Code:

All the key principles underlying the requirements of the King II Code of Practices and Conduct, have been reviewed throughout the reporting period, and where practical, implemented.

Social responsibility:

Health and safety conditions comply with industry standards and the minimization of industrial pollution is entrenched in the manufacturing process. Since 1987, the group has had a successful policy of work enrichment through share participation. It is the intention to accelerate this process in the future. The group is committed to a work environment free of discrimination of any kind and to maintain a high level of worker education and training, thus facilitating the consequent affirmative action. The group has maintained its progress in meeting its employment equity goals and the latest workforce profile as submitted to the Department of Labour, is summarized hereunder. Any further details required are available at the registered office of the company.

Corporate Governance - continued

Employment Equity

The group has made substantial progress towards meeting it's employment equity goals before target date. The workforce profile at September 2005, timeously submitted to the Department of Labour, is summarised hereunder.

Workforce profile at September 2006

Employment		Male			Female	
		Coloured			Coloured	
	African	& Asian	White	African	& Asian	White
Latest reports						
Management	9	33	32	3	25	12
Skilled & other	119	184	7	14	111	2
Total by number	128	217	39	17	136	14
Percent of total	23%	39%	7 %	3%	25%	3%
Equity Plan						
Management	-	22	24	1	15	16
Skilled & other	39	90	13	3	54	-
Total by number	39	112	37	4	69	16
Percent of total	14%	40%	13%	1%	25%	6%

The ongoing skills development in the group is reflected in this summary of the September 2006 reports.

Skills development		Male			Female			
		Coloured		Coloured				
	African	& Asian	White	African	& Asian	White		
Latest reports								
Management	-	15	4	2	11	1		
Skilled & other	3	53	1	-	19	-		
Total by number	3	68	5	2	30	1		
Percent of total	2%	31%	13%	12%	22%	7%		

Appreciation

I would like to give my sincere thanks to the team of Bowler Plastics who rose to the challenge of 2007. The application of your expertise and energy allowed us to prosper in trying times and to continue to make us the benchmark rigid plastic converter. Equally, the team at Quality Beverages were dedicated and efficient and produced a tremendous turnaround on the previous year. Finally, my thanks go to our customers and clients who entrusted us with their product and without whom there would be no Bowler Metcalf.

H.W.

Executive Chairman

INDEPENDENT AUDITORS' REPORT

To the members of Bowler Metcalf Limited

We have audited the annual financial statements and group annual financial statements of Bowler Metcalf Limited, which comprise the directors' report, the balance sheet and the consolidated balance sheet as at 30 June 2007, the income statement and the consolidated income statement, the statement of changes in equity and the consolidated statement of changes in equity and cash flow statement and the consolidated cash flow statement for the year then ended, a summary of significant accounting policies and other explanatory notes, as set out on pages 15 to 25.

Directors' Responsibility for Financial Statements

The company's directors are responsible for the preparation and fair presentation of these financial statements in accordance with International Financial Reporting Standards, and in the manner required by the Companies Act of South Africa. This responsibility includes: designing, implementing and maintaining internal control relevant to the preparation and fair presentation of financial statements that are free from material misstatement, whether due to fraud or error; selecting and applying appropriate accounting policies; and making accounting estimates that are reasonable in the circumstances.

Auditor's Responsibility

Our responsibility is to express an opinion on these financial statements based on our audit. We conducted our audit in accordance with International Standards on Auditing. Those standards require that we comply with ethical requirements and plan and perform the audit to obtain reasonable assurance whether the financial statements are free from material misstatement.

An audit involves performing procedures to obtain audit evidence about the amounts and disclosures in the financial statements. The procedures selected depend on the auditor's judgement, including the assessment of the risks of material misstatement of the financial statements, whether due to fraud or error. In making those risk assessments, the auditor considers internal control relevant to the entity's preparation and fair presentation of the financial statements in order to design audit procedures that are appropriate in the circumstances, but not for the purpose of expressing an opinion on the effectiveness of the entity's internal control. An audit also includes evaluating the appropriateness of accounting policies used and the reasonableness of accounting estimates made by the directors, as well as evaluating the overall presentation of the financial statements.

We believe that the audit evidence we have obtained is sufficient and appropriate to provide a basis for our audit opinion.

Opinion

In our opinion, the financial statements present fairly, in all material respects, the financial position of the company and of the group as of 30 June 2007, and of their financial performance and their cash flows for the year then ended in accordance with International Financial Reporting Standards, and in the manner required by the Companies Act of South Africa.

Mazous Moores Roman d

MAZARS MOORES ROWLAND Registered Auditor

25 September 2007 Cape Town

Partner: Yolandie Ferreira

Chartered Accountant (SA)

DIRECTORS STATEMENT

The Annual Financial Statements set out on pages 9 to 25 were approved by the Board of Directors on 25 September 2007 and are signed on their behalf by:

H W SASS Chairman

Otterv

25 September 2007

M BRAIN

Managing Director

The Members

Bowler Metcalf Limited

Your directors have the pleasure in submitting their annual report which forms part of the group annual financial statements for the year ended 30 June 2007.

General Review of Business Operations and results

Your company carries on the business of manufacturing plastics and plastic mouldings. There were no major changes in the nature of the business of the company and of its subsidiaries during the year. The results of the business and operations of the company and of its subsidiaries during the year and its state of affairs and financial position are set out in the attached group financial statements and do not, in our opinion, require any further comment or elucidation.

Subsequent to the year end the company disposed of its interest in Amcos Cosmetics International (Pty) Ltd. There are no other material facts or circumstances which have occurred in the company or its subsidiaries between balance sheet date and the date of this report.

Share Capital

During the year the company issued 1,500,000 at 700 cents each, to satisfy the acquisition of a further 24,8% interest in Quality Beverages 2000 (Pty) Ltd. There has been no change to the authorised share capital during the year.

Dividends

Interim dividends of 9.1 cents per share (2006: 8.8) were paid to shareholders on 2 April 2007. The directors will meet in October 2007 to consider the declaration of a final dividend (2006: 8.0 cents per share), which will give rise to a liability for Secondary Tax on Companies at a rate of 10% (2006: R869 281).

Property, Plant and Equipment

There has been no change in the nature of the property, plant and equipment of the group and the policy relating to the use thereof remains the same.

Unlisted Subsidiary Companies							
	Number of	shares held	Shares at Ca	Shares at Carrying Value		Unsecured	Group Loans
Incorporated in South Africa	%	No	30 June 2007	30 June 2006	Rate p.a.	30 June 2007	30 June 2006
			R	R	%	R	R
Subsidiaries - directly held							
Bowler Plastics (Pty) Ltd	100	100	5,663,476	5,663,476	nil	81,784,276	81,761,623
Plus Plastik (Pty) Ltd	100	300	300	300	nil	-	-
Hazra Properties Two (Pty) Ltd	100	300	300	300	nil	-	-
Bowler Properties Two (Pty) Ltd	100	100	100	100	nil	-	-
Amcos Cosmetics International							
(Pty) Ltd	80	80	80	80	13	-	-
Quality Beverages 2000 (Pty) Ltd	74.9	734	19,462,275	8,961,849	13	-	-
Loans to subsidiaries						81,784,276	81,761,623
Subsidiaries - indirectly held							
Bowler PET Jhb (Pty) Ltd	100		-	-			
Postal Presents (Pty) Ltd	74.9		-	-			
Quality Softdrinks (Pty) Ltd	74.9		-				
Shares at carrying value			25,126,531	14,626,105			
Share Trust							
The Bowler Metcalf Share Trust						40,470	40,470

Aggregate profit after tax attributable to Bowler Metcalf Limited's interest in all its subsidiaries is R46 763 826 (2006: R48 099 183).

Borrowing limitations

The borrowing powers of the group are not limited by its articles of association.

Preparation of Annual Financial Statements

The Directors are required by the Companies Act to prepare annual financial statements, which fairly present the affairs of the group as at the end of the financial year, and of income or loss for that year, in conformity with International Financial Reporting Standards and the Companies Act in South Africa.

Following discussions with the external auditors, the Directors consider that in preparing the financial statements, the group has consistently used appropriate accounting policies supported by reasonable and prudent judgements and estimates. All applicable accounting standards have been followed.

Directors' Responsibility in Relation to Financial statements

The directors are required by the Companies Act in South Africa to maintain adequate accounting records and are responsible for the content and integrity of the annual financial statements and related financial information included in this report. It is their responsibility to ensure that the annual financial statements fairly present the state of affairs of the company as at the end of the financial year and the results of its operations and cash flows for the year then ended, in conformity with International Financial Reporting Standards. The external auditors are engaged to express an independent opinion on the annual financial statements.

The annual financial statements are prepared in accordance with International Financial Reporting Standards and are based upon appropriate accounting policies consistently applied and supported by reasonable and prudent judgments and estimates.

The directors acknowledge that they are ultimately responsible for the system of internal financial control established by the company and place considerable importance on maintaining a strong control environment. To enable the directors to meet these responsibilities, the board sets standards for internal control aimed at reducing the risk of error or loss in a cost effective manner. The standards include the proper delegation of responsibilities within a clearly defined framework, effective accounting procedures and adequate segregation of duties to ensure an acceptable level of risk. These controls are monitored throughout the company and all employees are required to maintain the highest ethical standards in ensuring the company's business is conducted in a manner that in all reasonable circumstances is above reproach. The focus of risk management in the company is on identifying, assessing, managing and monitoring all known forms of risk across the company. While operating risk cannot be fully eliminated, the company endeavours to minimise it by ensuring that appropriate infrastructure, controls, systems and ethical behaviour are applied and managed within predetermined procedures and constraints

The directors are of the opinion, based on the information and explanations given by management, that the system of internal control provides reasonable assurance that the financial records may be relied on for the preparation of the annual financial statements. However, any system of internal financial control can provide only reasonable, and not absolute, assurance against material misstatement or loss.

The directors have reviewed the company's cash flow forecast for the year to 30 June 2007 and, in the light of this review and the current financial position, they are satisfied that the company has, or has access to, adequate resources to continue in operational existence for the foreseeable future.

Directors and Secretary

Details of the present board of directors and the secretary appear on the inside front cover of this report. There were no changes during the year under review.

Directors' Interest in Shares

The directors' beneficial and non-beneficial interests in the company's issued share capital at 30 June 2007 were as follows:

		30	June 2007		30 June 2006	i		
Director's holdings ('000)	Direct	Indirect	Total	%	Total	%		
HW Sass (Executive Chairman)	2.737	16.262	18.999	21.5	18.999	21.9		
M Brain (Managing)	546	11,285	11,831	13.4	12,045	13.9		
MS Parker (Executive)	-	1,500	1,500	1.7	67	0.1		
BJ Frost (Non-Executive)	-	100	100	0.1	100	0.1		
	3,283	29,147	32,430	36.7	31,211	35.9		
Shares in issue ('000)			88,428		86,928			

There have been no material changes in these holdings up to the date of this report.

Secretarial Certification

In accordance with section 268G(d) of the Companies Act, it is hereby certified that the company has lodged with the Registrar of Companies all such returns that are required of a public company in terms of the Act and that such returns are true, correct and up to date.

L.V. Rowles Company Secretary 25 September 2007

BALANCE SHEETS

		GR	OUP	COMPANY		
	Natas	30 June 2007		30 June 2007		
	Notes	R'000	R'000	R'000	R'000	
Assets						
Non-current assets		187,842	188,258	25,167	14,667	
Property, plant and equipment	3	175,800	181,342	-	-	
Intangible assets	4	11,566	5,448	-	-	
Investments	5 6	-	-	40	40	
Investment in subsidiaries Deferred taxation	12	476	1,468	25,127	14,627	
			,	04.704	04.764	
Current assets		168,227	130,688	81,784	81,761	
Inventories	7	54,898	53,638	-	-	
Trade and other receivables Cash and cash equivalents	8	105,303 8,003	75,065 1,985		-	
Loans to group companies	6	6,003 -	1,965	81,784	81,761	
Taxation		23	-	-	- 1	
Non-current assets clasified as held for sale	9	16,084	-			
Total assets		372,153	318,946	106,951	96,428	
			<u>·</u>		<u> </u>	
Equity and Liabilities						
Equity attributable to:						
Parent company equity holders		243,482	201,316	106,951	96,428	
Stated capital	10	21,525	11,025	21,565	11,065	
Retained earnings	.0	221,957	190,291	85,386	85,363	
Minority Interest		4,802	8,568		,	
Total equity		248,284	209,884			
		240,204				
Non-current liabilities		36,650	28,513	-	-	
Borrowings - interest bearing	11	17,814	11,787	-	-	
Deferred taxation	12	18,836	16,726	-	-	
Current liabilities		85,785	80,549	_		
our one nobinetes		-				
Trade and other payables	13	51,329	30,623	-	-	
Bank overdrafts	11	21,660	31,150	•	-	
Borrowings - interest bearing Borrowings - related parties	11 14	11,429	4,932 1,357	-	-	
Taxation	••	1,367	12,487		-	
Liabilities directly asssociated with						
non-current assets classified as held for sale	9	1,434	-			
Total assitu and liabiliti'			740.040	400.051	00.400	
Total equity and liabilities		372,153	318,946	106,951	96,428	

INCOME STATEMENTS

For the year ended 30 June 2007

		GF	ROUP		COMPANY		
		30 June 2007	30 June 2006	30 June 2	2007	30 June 2006	
	Notes	R'000	R'000	R	000	R'000	
Revenue	1	427,150	401,126			_	
Other operating income	•	2,131	4,690	15.	144	5,880	
Raw materials and other operating costs		(238,226)	(231,387)		-	-	
Staffing costs		(66,827)	(62,903)		-	-	
Rental and property finance		(447)	(501)		-	-	
Depreciation		(32,871)	(24,671)		-	-	
Maintenance Transport		(7,703) (8,531)	(7,432) (6,218)			-	
Hansport							
Profit from operations		74,676	72,704	15,	144	5,880	
Net finance income/(costs)		(5,975)	(4,614)		-	-	
- received		611	43		-	-	
- paid		(6,586)	(4,657)		-	-	
Profit before tax	15	68,701	68,090	45	144	5,880	
Income tax expense	16	(21,322)	(21,696)	15,	144	(1,705)	
Profit for the year		47,379	46,394	15,	144	4,175	
#Admillered about a de-							
Attributable to: Equity holders of the parent		46,764	46,074				
Minority interest		46,764 615	46,074 320				
Willioney interest		-					
		47,379	46,394				
Weighted number of shares in issue		87,537,400	86,793,564				
Earnings per share (cents)							
The calculation of earnings per share is based on net profit for the year and the weighted number of shares in issue during the period.							
- earnings		53.42	53.08				
- profit on sale of assets		(0.17)	(0.39)				
Headline earnings per share (cents) Exceptional items	17	53.25	52.69				
- losses arising from export claims		-	0.87				
- losses arising from disposal group		5.95	0.69				
Adjusted headline earnings per share		59.20	54.25				
Dividends paid per share (cents)		17.25	16.40				

STATEMENT OF CHANGES IN EQUITY

For the year ended 30 June 2007

	Attributable to equity holders of the parent			Minority Interest	Total Equity
R'000	Stated Capital	Retained Earnings	Total		
GROUP Balance at 1 July 2005 Share issue Net profit for the year to 30 June 2006	11,025	158,451 46,074	169,476 - 46,074	8,848 320	178,324 - 46,394
Dividends paid		(14,234)	(14,234)	(600)	(14,834)
Balance at 30 June 2005	11,025	190,291	201,316	8,568	209,884
Share issue Reduction in interest Net profit for the year to 30 June 2007 Dividends paid	10,500	46,764 (15,098)	10,500 - 46,764 (15,098)	(4,381) 615 -	10,500 (4,381) 47,379 (15,098)
Balance at 30 June 2007	21,525	221,957	243,482	4,802	248,284
COMPANY Balance at 1 July 2005 Share issue Net profit for the year to 30 Jun 2005	11,065 -	95,421 - 4,175	106,486 - 4,175		
Dividends paid		(14,233)	(14,233)		
Balance at 30 June 2005	11,065	85,363	96,428		
Net profit for the year to 30 June 2007 Share issue Dividends paid	10,500	15,144 (15,121)	15,144 10,500 (15,121)		
Balance at 30 June 2007	21,565	85,386	106,951		

CASH FLOW STATEMENTS

For the year ended 30 June 2007

	GROUP		COI	COMPANY		
	Notes	30 June 2007 R'000	30 June 2006 R'000	30 June 2007 R'000	30 June 2006 R'000	
-						
Cash flows arising from						
operating activities		42,441	46,043	-	26,839	
Cash receipts from customers		407,467	424,779			
Cash paid to suppliers and employees		(310,862)	(342,949)			
Cash generated by operations Dividends received	21.1 21.2	96,605	81,830	(23) 15,144	42,160 617	
Interest received	21.2	611	43	15,144	- 617	
Interest paid		(6,586)	(4,657)	-	- (4.705)	
Taxation paid	21.3	(33,091)	(16,339)		(1,705)	
		57,539	60,877	15,121	41,072	
Dividends paid		(15,098)	(14,834)	(15,121)	(14,233)	
Cash flows arising from						
investing activities		(39,534)	(41,316)	-	-	
Property, plant and equipment - proceeds on disposal	21.4	671	784	_		
- additions	21.4	(40,205)	(42,100)		-	
Cash flows arising from						
financing activities						
Borrowings		12,601	4,671	<u> </u>	-	
Net increase/(decrease) for the year		15,508	9,398	-	26,839	
Balance at beginning of period		(29,165)	(38,563)	-	(26,839)	
Cash and cash equivalents at end of the year	-	(13,657)	(29,165)	-	-	
Cook and each aguivalente computes						
Cash and cash equivalents comprise:		0.007	4 005			
Bank accounts and cash on hand Bank overdrafts		8,003 (21,660)	1,985 (31,150)	-		
Cook and each aguivalents at and of the wards						
Cash and cash equivalents at end of the period		(13,657)	(29,165)		-	

NOTES TO THE FINANCIAL STATEMENTS

At 30 June 2007

1 Accounting policies

The financial statements are prepared in accordance with International Financial Reporting Standards, on the historical cost basis and incorporate the following principal accounting policies, applied on a basis consistent with that of the previous reporting period.

Property, plant and equipment

- Property, plant and equipment is brought into account at historical cost, including directly attributable expenditure, and subsequently reflected at cost less accumulated depreciation and accumulated impairments. Repairs and maintenance is charged against the income statement as they are incurred.
- 2. Depreciation is calculated on the straight line basis at rates which will reduce the cost of the assets to estimated residual values over their expected useful lives at the following rates:

Plant and machinery 10% - 15% Motor vehicles 20% Office equipment, furniture and fittings 10% - 20% Moulds 10% - 20% Computers 33.3% Industrial buildings 5% Land 0%

- 3. Where a part of an item of property, plant and equipment is significant in relation to the cost of the item, that part is depreciated seperately and is recognised as an expense in the income statement.
- Residual values, useful lives and depreciation methods are reviewed and adjusted, if necessary, on an annual basis. These
 changes are accounted for as a change of estimate.
- 5. Impairment losses and any subsequent reversals are recognised in the income statement.

Deferred expenditure

Finance charges incurred on the acquisition of property plant and equipment are not included in the cost of such assets. Finance charges are written off in the income statement as they become due.

Inventories

Inventories are valued at the lower of cost and net realisable value. Cost is determined either on the first-in-first-out or weighted average basis. All damaged or substandard materials and obsolete, redundant or slow moving inventories are written down to their estimated net realisable values.

The cost of raw materials, consumable stores and spares is the delivered landed cost, while the cost of work in progress and finished goods includes both direct costs and production overheads.

${\it Investments}$

Investments are stated at cost and are written down where the directors are of the opinion there is a permanent diminution in value.

Deferred taxation

Deferred taxation is provided on the balance sheet method, recognising all temporary differences. Deferred tax assets are recognised to the extent that it is probable that taxable profit will be available against which they can be utilised. Such assets and liabilities are not recognised if the temporary differences arise from goodwill or where in their initial recognition, neither the accounting or tax profit is affected at the time of the transaction. Deferred tax is calculated at the tax rate expected to apply when the asset is realised or the liability settled.

Deferred tax arising on estimated losses is raised where future profitability is foreseen.

Foreign currencies

Transactions in foreign currencies are initially recorded at the rates of exchange ruling at transaction date. Foreign currency monetary items are translated at the rates of exchange ruling at balance sheet date. Exchange differences arising on the settlement of monetary items at rates different from those initially recorded are dealt with in the income statement in the period in which they arise.

Revenue

Revenue represents the net value of merchandise sold, after returns, trade discounts and value added tax receivable and from sales to third parties.

At 30 June 2007

1 Accounting policies - continued

Retirement Benefits

The group operates a provident and pension fund to which substantially all salaried staff belong. The fund is a defined contribution plan and does not require to be actuarially valued. Current contributions to the pension and provident funds are charged against income as they are incurred. The fund is governed by the Pension Funds Act.

Basis of consolidation

The consolidated financial statements include the financial statements of the company and its subsidiaries. Subsidiaries are all those entities where the group has control over the operating and financial policies of such entities. The financial results of the subsidiaries are included from the effective dates of acquisition up to the effective dates of disposal. All inter-group balances and transactions have been eliminated on consolidation.

The difference between the fair value of the consideration paid and the fair value of the net identifiable assets of subsidiaries at the date of acquisition is charged to goodwill arising on consolidation. In the event of a permanent impairment in the value of a subsidiary, the remaining goodwill is written down through a charge to the income statement.

Goodwill from business combinations arising on or after 31 March 2004 are not amortised, whilst that arising before that date was amortised up to 30 June 2004, but not thereafter.

Government Grants

Government grants are recognised when received and recorded in the income statement at the proceeds received net of any related costs, not as revenue but as other income.

Financial instruments

Financial Assets and liabilities are recognised on the group's balance sheet as and when arising.

- 1. Trade receivables are stated at their nominal value, reduced by appropriate allowances for estimated irrecoverable amounts.
- 2. Trade payables are stated at their nominal value.
- 3. Interest-bearing bank loans and overdrafts are recorded at the proceeds received and finance charges thereon accounted for on an accrual basis.
- 4. Loans and borrowings are initially recorded at fair value and subsequently at amortised cost. Where there are no terms of repayment or interest charges, the loans are recorded at cost.
- 5. Equity instruments are recorded at the proceeds received, net of direct issue costs.
- 6. Investments in subsidiaries are carried at cost.

Segment report

The primary format of the segment report is on the basis of the business segments of the group. No secondary format has yet been identified. All the entities within the group are registered in and operating from South Africa.

2 International reporting standards

International reporting standards in issue at the date of this report but not early adopted.

IFRS 7 Disclosure of Financial Instruments - commencement date for periods beginning on or after 1 January 2007.

IFRS 8 Operating Segments - commencement date for periods beginning on or after 1 January 2009.

		GROUP			COMPANY	
3 Property, plant and equipment						
	Cost R'000	Accumulated Depreciation R'000	Balance R'000	Cost R'000	Accumulated Depreciation R'000	Balance R'000
30 June 2007 Land and buildings Plant, equipment and other	76,197 252,742	16,790 136,349	59,407 116,393	:	- -	-
	328,939	153,139	175,800	-	-	-
30 June 2006 Land and buildings Plant, equipment and other	75,484 231,571	13,818 111,895	61,666 119,676			-
	307,055	125,713	181,342	-	-	-
Reconciliation of net book value						
	Land & Buildings R'000	Plant, equip & other R'000	Total R'000	Land & Buildings R'000	Plant, equip & other R'000	Total R'000
30 June 2007 Net balance at beginning of year Additions	61,666 713	119,676 39,492	181,342 40,205	-	:	:
Depreciation Disposals Classified as held for sale	62,379 (2,972)	159,168 (29,899) (520) (12,356)	221,547 (32,871) (520) (12,356)	- - - -	: : :	:
Net balance at end of year	59,407	116,393	175,800	-	-	-
30 June 2006 Net balance						
at beginning of year Additions	59,091 5,329	105,266 36,771	164,357 42,100	-	-	-
Depreciation Disposals	64,420 (2,754)	142,037 (21,917) (444)	206,457 (24,671) (444)	- - -	- - -	- - -
Net balance at end of year	61,666	119,676	181,342	-	-	-

Certain plant and equipment with a carrying value of R35 437 260 (2006: R13 132 555) is encumbered (see note 11)

		GROUP 30 June 2007 30 June 2006		COM 30 June 2007	IPANY 30 June 2006
		R'000	R'000	R'000	R'000
	Land and Buildings Freehold land and buildings consis of:				
3.1	erven 3308 and 3808 of Ottery, Harris Drive, Ottery, Cape. (mortgaged in terms of note 11), - Land at cost December 1994 - Buildings erected in 1995 - Additions in 1998 - Additions in 2006	1,580 7,340 430 1	1,580 7,340 430 1		
3.2	erf 3309 of Ottery, Harris Drive, Ottery, Cape. - Land and buildings acquired in September 2002	1,262	1,262		

At 30 June 2007

		GF	ROUP	COM	COMPANY	
		30 June 2007 R'000	30 June 2006 R'000	30 June 2007 R'000	30 June 2006 R'000	
3	Property, plant and equipment - continued					
3.3	Land and Buildings - continued erf 4396 of Ottery, Clifford Street, Ottery, Cape - Land at cost October 2003	1,504	1,504			
	- Buildings erected in 2004	6,393	6,393			
3.4	erf 723 Spartan, Loper Ave, Spartan, Isando (mortgaged in terms of note 11),					
	- Land at cost June 1994	1,416	1,416			
	- Buildings erected in 1995	6,061	6,061			
	- Additions 2001 - Additions 2002	2,616 36	2,616 36			
3.5	portion 1 of farm 1460, City of Cape Town - Land at cost February 2000	3.792	3.792			
	- Buildings erected 2001	7,955	7,955			
	- Additions 2004	78	78			
	- Building under construction 2006	3,960	3,760			
3.6	Stands 84,85,86 & 87 Allandale ext9, Midrand, Johannesburg					
	- Land at cost 2004	3,968	3,968			
	- Land at cost 2006	1,203	1,203			
	- Buildings completed 2006	15,079	15,079			
3.7	erf 166802 of Epping, Benbow Ave, Epping, Cape Town (mortgaged in terms of note11),					
	- Land and buildings acquired in November 2003	5,541	5,541			
	- Improvements 2003	5,311	5,311			
	- Improvements 2006 - Improvements 2007	158 513	158			
		76,197	75,484			
	Directors' valuation	137,000	119,609			
	Valuations have been computed on the expected future					
	rental stream, based on current market related rentals, net of costs and discounted at a fair market related rate					
	of return.					
4	Intangible Assets					
	Goodwill on acquisition of subsidiaries at carrying values					
	 balance at beginning of year additional interest in the Quality Beverages 2000 (Pty) 	5,448	5,448			
	Ltd Group	6,118	-			
	Cost of investment Less net value of acquisition	10,500 -4,382				
	- balance at the end of the year	11,566	5,448			
		,	5,0			
	Coodwill comprises	44.050	4.044			
	- Quality Beverages 2000 (Pty) Ltd Group - Amcos Cosmetics International (Pty) Ltd	11,059 507	4,941 507			
	·	11,566	5,448			
		-				

Impairment tests, based on expected future earnings and discounted at a fair rates of return, indicate that the goodwill arising on the acquisition of subsidiaries is not impaired at the year end.

Expected future earnings are based on short to mid term operating budgets approved by management. A pre-tax discount rate of 15% was used.

		GROUP		COMPANY	
		30 June 2007 R'000	30 June 2006 R'000	30 June 2007 R'000	30 June 2006 R'000
			К 000		
5	Investments The Bowler Metcalf Share Trust			40	40
	In terms of the share trust scheme there were 450 000				
	ordinary shares of no par value available for sale to staff, of which 134 502 (2006: 134 502) are unissued.				
	of willer 134 302 (2000. 134 302) are unissued.				
6	Subsidiary investments and loans				
	Loans are unsecured, interest free and stated at cost as there are no fixed dates of repayment.				
	Refer to the directors report on page 9 for details of investments and loans				
7	Inventories				
	Finished goods Work in progress	18,592 3,560	20,316 3,918		-
	Consumable stores	11,186	11,693	-	-
	Raw materials	21,560	17,711		
		54,898	53,638	-	<u> </u>
8	Trade and other receivables				
٥	Trade receivables	94,748	60,690	-	-
	Other receivables	10,555	14,375	-	-
		105,303	75,065		
9	Non-current assets held for sale The non-current assets and related liabilities of				
	subsidiary, Amcos Cosmetics International (Pty) Ltd, are				
	clasified as being held for sale following the disposal of the company effective 1 July 2007.				
	Non-current assets classified as held for sale				
	Property, plant and equipment	12,356	-		
	Deferred tyaxation	3,728	-		
		16,084	-		
	Liabilities directly associated with non-current assets classified as held for sale				
	Interest bearing borrowings	77	-		
	Related party borrowings	1,357	-		
		1,434	-		
10	Stated capital Authorised				
	189 850 000 Ordinary shares of no par value				
	Issued 88 428 066 (2006: 86 928 066) Ordinary shares				
	of no par value	21,565	11,065	21,565	11,065
	The Bowler Metcalf Share Trust 134 502 (2006: 134 502) Ordinary shares	(40)	(40)		
		21,525	11,025	21,565	11,065
	Until the forthcoming annual general meeting:				

- Until the forthcoming annual general meeting:
 the unissued shares are under the control of the directors
 the directors have a general authority to repurchase shares

11.8			GROUP		COM	MPANY
11.1 Borrowings - Interest bearing 11.1 Definite period iona repayable at interest rates linked to barrier acceptance rates, secured over fixed property 11.2 Mortgage bond over land and buildings in favour of ABSA Bank Ltd. repayable in monthly instalments of 1822 144 (2006; 8103 650) inclusive of interest at a rate of 11.1% pa (682) (684) 11.3 Instalment sale agreements secured over assets in favour of Bank and Control of Bank (189)						
11.1 Definite period ican repayable at interest rates linked to banker acceptance rates, secured over fixed property (see note 2.1 8.2.4) 11.2 Mortgage bond over land and buildings in favour of ABSA Bank Ltd, repayable in monthly instalments of 8109.214 (2008: 80.608) inclusive of interest at a rate of 11.96 pa (2008) 9.6%, terminating in December 2013 see note 2.7). - current portion (662) (641) 11.3 Instalment sale agreements secured over assets in favour of Bankfin, repayable in monthly instalments of R 16 055, inclusive of interest at a rates between 10.6% and 10.8%, terminated during the year. - current portion (168) (168) 11.4 Instalment sale agreements secured over assets in favour of Westbank, repayable in monthly instalments of R47 342 (2006: 82.72 644), inclusive of interest at rates between 10.5% and 10.05 (2006: 8.5% and 9.4%), terminating between annuary 2007 and December 2010 (15,859) (3,975) 11.5 Instalment sale agreements secured over assets in favour of Westbank, repayable in monthly instalments of R42 342 (2006: 82.72 644), inclusive of interest at rates between 10.5% and 10.05 (2006: 8.5% and 9.4%), terminating between annuary 2007 and December 2010 (15,859) (3,975) 11.5 Instalment sale agreements secured over assets in favour of Westbank, repayable in monthly instalments of R42 342 (2006: R4705), inclusive of interest at rates between 10.5 and 17,0% (2006: 7 and 11%), terminating between 10.7 and 17,0% (2006: 7 and 11%), terminating between 10.7 and 17,0% (2006: 7 and 11%), terminating between 10.7 and 17,0% (2006: 7 and 11%), terminating between 10.7 and 17,0% (2006: 7 and 11%), terminating between 10.7 and 11,787 Directly associated with non-current assets classified as held for sale (2006: R400) (147) 11.2 Deferred taxation Balance at beginning of year (2006) (147) (147) 12. Deferred taxation (147) (14			K 000	K 000	K 000	K 000
11.1 Definite period ican repayable at interest rates linked to banker acceptance rates, secured over fixed property (see note 2.1 8.2.4) 11.2 Mortgage bond over land and buildings in favour of ABSA Bank Ltd, repayable in monthly instalments of 8109.214 (2008: 80.608) inclusive of interest at a rate of 11.96 pa (2008) 9.6%, terminating in December 2013 see note 2.7). - current portion (662) (641) 11.3 Instalment sale agreements secured over assets in favour of Bankfin, repayable in monthly instalments of R 16 055, inclusive of interest at a rates between 10.6% and 10.8%, terminated during the year. - current portion (168) (168) 11.4 Instalment sale agreements secured over assets in favour of Westbank, repayable in monthly instalments of R47 342 (2006: 82.72 644), inclusive of interest at rates between 10.5% and 10.05 (2006: 8.5% and 9.4%), terminating between annuary 2007 and December 2010 (15,859) (3,975) 11.5 Instalment sale agreements secured over assets in favour of Westbank, repayable in monthly instalments of R42 342 (2006: 82.72 644), inclusive of interest at rates between 10.5% and 10.05 (2006: 8.5% and 9.4%), terminating between annuary 2007 and December 2010 (15,859) (3,975) 11.5 Instalment sale agreements secured over assets in favour of Westbank, repayable in monthly instalments of R42 342 (2006: R4705), inclusive of interest at rates between 10.5 and 17,0% (2006: 7 and 11%), terminating between 10.7 and 17,0% (2006: 7 and 11%), terminating between 10.7 and 17,0% (2006: 7 and 11%), terminating between 10.7 and 17,0% (2006: 7 and 11%), terminating between 10.7 and 17,0% (2006: 7 and 11%), terminating between 10.7 and 11,787 Directly associated with non-current assets classified as held for sale (2006: R400) (147) 11.2 Deferred taxation Balance at beginning of year (2006) (147) (147) 12. Deferred taxation (147) (14						
banker acceptance rates, secured over fixed property (see note 2.1 14.2.0) 11.2 Mortgage bond over land and buildings in favour of ABSA Bank Ltd, repayable in monthly instalments of 8109 214 (2006; 8105 605) inclusive of interest at a rate of 111.55 pa (6620) (6410) 11.3 Instalment sale agreements secured over assets in favour of Bankfin, repayable in monthly instalments of R 16 055, inclusive of interest at rates between 10.6% and 10.8%, terminated during the year. 11.4 Instalment sale agreements secured over assets in favour of Wesbank, repayable in monthly instalments of R 16 055, inclusive of interest at rates between 10.6% and 10.8%, terminated during the year. 11.4 Instalment sale agreements secured over assets in favour of Wesbank, repayable in monthly instalments of R427 32 (2006; 827 644), inclusive of interest at rates between 9.0% and 10.0% (2006; 8.9% and 9.9%), terminating between annuary 2007 and becember 2010 - current portion 11.5 Instalment sale agreements secured over assets in favour of Wesbank, repayable in monthly instalments of R721 439, inclusive of interest at rated rate of 110, 465 5, 5477 11.5 Instalment sale agreements secured over assets in favour of Wesbank, repayable in monthly instalments of R721 439, inclusive of interest at rated stot of the payable in monthly instalments of R721 439, inclusive of interest at rated tate of 110, 465 5, 477 11.6 of Necbank, repayable in monthly instalments of R741 326 (2006; R44 075), inclusive of interest at rates between 10.5 3 annuary 2008 and april 2009. 11.6 of Necbank, repayable in monthly instalments of R741 326 (2006; R44 075), inclusive of interest at rates between 10.5 3 annuary 2008 and april 2009. 11.7 17.8 169 11.8 11.7 18 11.	11	Borrowings - interest bearing				
Bank Ltd., repayable in monthly installments of R109 214 (2006): R103 605 inclusive of interest at a rate of 11.1% page 17.1 (662) (6641) 11.3 Installment sale agreements secured over assets in favour of Hamidin, repayable in monthly installments of R16 655 inclusive of interest at a rate between 10.5% and 10.8%, terminated during the year. - current portion 1.1 (169) 1.1	11.1	banker acceptance rates, secured over fixed property	-	-		
### 11.3 Instalment sale agreements secured over assets in favour of Bankfin, repayable in monthly instalments of 8 16 085, inclusive of interest at rose between 10.5% and 10.8%, terminated during the year. - current portion ### 11.4 Instalment sale agreements secured over assets in favour of Wesbank, repayable in monthly instalments of 847 342 (2006: 827 840, inclusive of interest at rates between 9.0% and 10.0% 1006: 8.5% and 84%), terminating between January 2007 and December 2010 - current portion ### 11.5 Instalment sale agreements secured over assets in favour of Wesbank, repayable in monthly instalments of 8721 ### 438 (2006: 827 840, inclusive of interest at rates between 1.0% and 10.9% 10.0%	11.2	Bank Ltd, repayable in monthly instalments of R109 214 (2006: R103 605) inclusive of interest at a rate of 11.1% pa	6.039	6 635		
11.3 Instalment sale agreements secured over assets in favour of Sanrifin, repayable in monthly instalments of R 16 (56). 11.4 Instalment sale agreements secured over assets in favour of Wesbank, repayable in monthly instalments of R407 (342 (2006: R327 844), inclusive of interest at rates between 10.6% and 10.8%, terminating between Junior Junior Proton (1.5, 575). 11.5 Instalment sale agreements secured over assets in favour of Wesbank, repayable in monthly instalments of R447 (342 (2006: R327 844), inclusive of interest at rates between 10.5 and 10.8%, terminating between January 2007 and becember 2010 (1.6, 863). [1.5, 975] 11.5 Instalment sale agreements secured over assets in favour of Wesbank, repayable in monthly instalments of R721 (43), inclusive of interest at a fixed rate of 41.0%, terminating between september 2009 and October 2009 (1.6, 863). [1.5, 975] 11.6 Of Nedbank, repayable in monthly instalments of R14 328 (2006: R4 073) inclusive of interest at rates between 10.5 and 17.0% (2006: 7 and 141%), terminating between January 2008 and April 2009. [1.6, 983]. [1.7, 980] 11.7 Of Nedbank, repayable in monthly instalments of R14 328 (2006: R4 073) inclusive of interest at rates between 10.5 and 17.0% (2006: 7 and 141%), terminating between January 2008 and April 2009. [1.7, 980] 11.8 Of Nedbank, repayable in monthly instalments of R14 328 (2006: R4 073) inclusive of interest at rates between 10.5 and 17.0% (2006: 7 and 141%), terminating between 10.5 and 17.0% (2006: 7 and 141%), terminating between 10.5 and 17.0% (2006: 7 and 141%), terminating between 10.5 and 17.0% (2006: 7 and 141%), terminating between 10.5 and 17.0% (2006: 7 and 141%), terminating between 10.5 and 17.0% (2006: 7 and 141%), terminating between 10.5 and 17.0% (2006: 7 and 141%), terminating between 10.5 and 17.0% (2006: 7 and 141%), terminating between 10.5 and 17.0% (2006: 7 and 141%), terminating between 10.5 and 17.0% (2006: 7 and 141%), terminating between 10.5 and 17.0% (2006: 7 and 141%), terminating between 10.5 and		- current portion	•	,		
of Bankfin, repayable in monthly instalments of R 16 065, inclusive of interest at rates between 10.6% and 10.8%, terminated during the year current portion			5,377	5,994		
11.4 instalment sale agreements secured over assets in favour of Wesbank, repayable in monthly instalments of R447 342 (2006; 8237 844) , inclusive of interest at rates between 9.0% and 10.0% (2006; 825% and 9.4%), terminating between January 2007 and December 2010 - current portion	11.3	of Bankfin, repayable in monthly instalments of R 16 065, inclusive of interest at rates between 10.6% and 10.8%,		316		
11.4 Instalment sale agreements secured over assets in favour of Wesbank, repayable in monthly instalments of R417 342 (2006: R327 844), inclusive of interest at rates between 90% and 100% (2006: 83% at 9.4%), terminating between January 2007 and December 2010 - current portion		- current portion	-	(169)		
of Wesbank, repayable in monthly instalments of R447 342 (2006: R327 841, inclusive of interest at rates between 9.0% and 10.0% (2006: 8.5% and 9.4%), terminating between January 2007 and December 2010			-	147		
- current portion	11.4	of Wesbank, repayable in monthly instalments of R447 342 (2006: R327 844) , inclusive of interest at rates				
11.5 Instalment sale agreements secured over assets in favour of Wesbank, repayable in monthly instalments of R721 a39, inclusive of interest at a fixed rate of 11.0%, terminating between September 2009 and October 2009 (6,988)						
11.5 Instalment sale agreements secured over assets in favour of Wesbank, repayable in monthly instalments of R721 439, inclusive of interest at a fixed rate of 11.0%, terminating between September 2009 and October 2009 - current portion (6,988) - 10,972 - 11.6 of Nedbank, repayable in monthly instalments of R14 328 (2006: R14 073), inclusive of interest at rates between 10.5 and 17.0% (2006: 7 and 11%), terminating between January 2008 and April 2009 current portion (94) (147) 17.7 169 11.787 11.787 11.787 11.789 11.7891 11.787 11.7891 11.787 11.7891 11.787 11.7891 11.789		- current portion				
of Wesbank, repayable in monthly instalments of R721 439, inclusive of interest at a fixed rate of 11.0%, terminating between September 2009 and October 2009 - current portion 11.6 of Nedbank, repayable in monthly instalments of R14 328 (2006: R14 073), inclusive of interest at rates between 10.5 and 17.0% (2006: 7 and 11%), terminating between January 2008 and April 2009 current portion 171 316 (94) (147) 77 169 17.891 11.787 Directly associated with non-current assets classified as held for sale Total non-current 171,814 11.787 Total current 171,814 11.787 Deferred taxation Balance at beginning of year Movements during year - current year provision - classified as held for sale Salance at end of the year Balance at end of the year Balance at end of the year Balance at end of the year comprises: - Capital allowances - Provisions - Assessed losses 18,860 15,258 - Consisting of: - liabilites 18,836 16,726 - Consisting of: - liabilites			1,405	5,477		
11.6 of Nedbank, repayable in monthly instalments of R14 328 (2006: R14 073), inclusive of interest at rates between 10.5 and 17.0% (2006: 7 and 11%), terminating between January 2008 and April 2009. - current portion Directly associated with non-current assets classified as held for sale Total non-current Total current 17,814 11,787 Deferred taxation Balance at beginning of year Movements during year - current year provision - classified as held for sale Balance at end of the year Balance at end of the year Balance at end of the year Balance at end of the year comprises: - Capital allowances - Provisions - Assessed losses Consisting of: - Ilabilites 18,360 15,258 16,726 - Consisting of: - Ilabilites	11.5	of Wesbank, repayable in monthly instalments of R721 439, inclusive of interest at a fixed rate of 11.0%, terminating between September 2009 and October 2009				
(2006: R14 073), inclusive of interest at rates between 10.5 and 17.0% (2006: 7 and 11%), terminating between January 2008 and April 2009 current portion 171			10,972	-		
17,891 11,787 11,787 11,787	11.6	(2006: R14 073), inclusive of interest at rates between 10.5 and 17.0% (2006: 7 and 11%), terminating between January 2008 and April 2009.				
Directly associated with non-current assets classified as held for sale Total non-current 17,814 11,787 Total current 11,429 4,932 12 Deferred taxation Balance at beginning of year - current year provision - classified as held for sale Balance at end of the year Balance at end of the year comprises: - Capital allowances - Provisions - Assessed losses Consisting of: - liabilites 18,836 16,726			77	169		
held for sale (77) - Total non-current 17,814 11,787 Total current 11,429 4,932 12 Deferred taxation			17,891	11,787		
Total current 11,429			(77)	-		
12 Deferred taxation Balance at beginning of year 15,258 12,959 - 8,006 Movements during year - current year provision (626) 2,299 - (8,006) - classified as held for sale 3,728 - -		Total non-current	17,814	11,787		
Balance at beginning of year 15,258 12,959 - 8,006 Movements during year (626) 2,299 - (8,006) - classified as held for sale 3,728 - - Balance at end of the year 18,360 15,258 - - Balance at end of the year comprises: - (20) tal allowances 18,592 - - - - Provisions (941) (924) - - - - Assessed losses (380) (2,410) - - - Consisting of: - (1abilites) 18,836 16,726 - - -		Total current	11,429	4,932		
Balance at beginning of year 15,258 12,959 - 8,006 Movements during year (626) 2,299 - (8,006) - classified as held for sale 3,728 - - Balance at end of the year 18,360 15,258 - - Balance at end of the year comprises: - (20) tal allowances 18,592 - - - - Provisions (941) (924) - - - - Assessed losses (380) (2,410) - - - Consisting of: - (1abilites) 18,836 16,726 - - -						
- current year provision - classified as held for sale Balance at end of the year Balance at end of the year comprises: - Capital allowances - Provisions - Assessed losses Consisting of: - liabilites (626) 2,299 - (8,006) 18,360 15,258 18,360 15,258 (8,006) 18,360 15,258 18,360 15,258	12	Balance at beginning of year	15,258	12,959	-	8,006
Balance at end of the year comprises: - Capital allowances - Provisions - Assessed losses - Assessed losses - Consisting of: - Ilabilites - Capital allowances - 19,681 - 18,592		- current year provision		2,299 -	-	(8,006)
- Capital allowances		Balance at end of the year	18,360	15,258		-
- Capital allowances		Balance at end of the year comprises:				
- Assessed losses (380) (2,410)		- Capital allowances			-	-
18,360 15,258 Consisting of: - liabilites 18,836 16,726						-
Consisting of: - liabilites				-		
- liabilites 18,836 16,726		Consisting of:	10,000	15,230		
- assets 476 1,468 -			18,836	16,726		-
		- assets	476	1,468		-

	Notes	GR 30 June 2007 R'000	30 June 2006 R'000	30 Jur		MPANY 30 June 2006 R'000
13	Trade and other payables Trade payables Other payables	36,048 15,281	17,425 13,198			-
		51,329	30,623		-	-
14	Borrowings - related parties Loans are unsecured, interest free and stated at cost as there are no fixed dates of repayment.					
	Related parties Repayment Period					
	A & M Theron Family Trust No fixed date	1,357	1,357			
	Directly associated with non-current assets classified as held for sale	-1,357	_			
	3.000 00.000		1,357			
	A Theron is a director of Amcos Cosmetics International (Pty) Ltd and a trustee of A&M Theron Family Trust					
15	Profit before tax Profit before tax is arrived at after taking into account the following items:					
	Income					
	Dividends Surplus on disposal of fixed assets Foreign exchange gains Covernment grants	151 11 1,829	- 338 - -	1	5,144 - -	5,880 - - -
	_			_		
	Auditors' remuneration Depreciation Directors' emoluments Foreign exchange losses Leasing charges - operating leases on land and buildings Retirement funding	1,195 32,871 2,157 451 446 1,984	633 24,671 2,855 - 499 2,331		:	
16	Taxation					
	Current taxation Prior period taxation Deferred taxation Secondary tax on companies	20,057 124 -626 1,767 21,322	17,524 16 2,299 1,857 21,696		-	1,705
	Reconciliation of rate of taxation SA normal tax rate	29.0%	29.0%		29.0%	29.0%
	Adjusted for: Disallowable expenses/exempt income Prior periods Secondary tax on companies	(0.7) 0.1 2.6	0.2 - 2.7			-
	Net (decrease)/increase	2.0	2.9		-	-
	Effective tax rate	31.0%	31.9%		29.0%	29.0%

At 30 June 2007

				GR 30 June 2007 R'000	OUP 30 June 2006 R'000		COI 30 June 2007 R'000	MPANY 30 June 2 R
17	Reconciliation of headline	earnings						
	Attributable to equity holde	rs of the parent						
	earningsprofit on sale of assets			46,764 (151)	46,074 (340)			
	Headline earnings			46,613	45,734			
	Exceptional items - losses arising from export			-	755			
	- losses arising from disposa	l group		5,209	595			
	Adjusted headline earning	IS		51,822	47,084			
3	Depreciation							
	Land and buildings Plant, equipment and other			2,972 29,899	2,754 21,917			
				32,871	24,671		-	
9	Directors' emoluments	Fees for	Basic				Share	
	R'000	services	salary	Allowances	Bonuses	Benefits		Total R
	30 June 2007							
	Executive M Brain		800	69		27		
	MA Olds		- 800	-		- 21		
	LV Rowles	-	-	-	-		-	
	HW Sass	-	329	68	-	20	-	
	PF Sass MS Parker		744					
	Non-Executive		744					
	BJ Frost	100	-	-	-	-	-	
		100	1,873	137	-	47	-	2,
	Paid by subsidiaries	(100)	(1,873)	(137)	-	(47)		(2,
	Paid by company	-	-	-	-	-	-	
	30 June 2006							
	Executive M Brain	_	806	68	_	26	_	
	MA Olds	-	220	23	-	9	-	
	LV Rowles	-	177	23	-	2	-	
	HW Sass	-	327	68	-	15	-	
	PF Sass MS Parker	-	226 726	23	-	5 11	-	
	Non-Executive		, 20			• • •		
	BJ Frost	100	-	-	-	-	-	
	Paid by subsidiary	100 (100)	2,482 (2,482)	205 (205)	-	68 (68)		2, (2,
	Paid by company	-	-	-	-	-	-	
0	Contingent Liabilities			477	477		477	
	Bank guarantees issued			177	177		137	
	Secondary Tax on Companie Liability arising in the event		claring,					

The company has ceded to ABSA Bank Ltd all rights to title and interest in loans to Postal Presents (Pty) Ltd and stood surety for R4 000 000 (see note 11.2) as cover for mortgage finance.

by way of dividends.

The company has guaranteed the overdraft facilities of its subsidiaries in the amount of R1 500 000.

The company has stood surety for R800 000 to First National Bank for facilities granted to subsidiaries

The directors do not believe these contingent liabilities are likely to materialise into full liabilities.

9,485

		GROUP		cor	COMPANY	
		Jun 2007 R'000	Jun 2006 R'000	Jun 2007 R'000	Jun 2006 R'000	
21	Cash Flow					
21.1	Cash generated by operations Profit before tax Non cash items	68,701 32,720	68,090 24,333	15,144 -	5,880 -	
	- depreciation - net surplus on disposal of fixed assets	32,871 (151)	24,671 (338)	-	-	
	Adjustments for items shown separately	5,975	4,614	(15,144)	(5,880)	
	Interest paid Dividends received Interest received	6,586 - (611)	4,657 - (43)	(15,144) -	- (5,880) -	
	Working capital changes	(10,791)	(15,207)	(23)	42,160	
	Inventories Trade and other receivables Group company loans	(1,260) (30,238)	(8,848) (7,416)	- (23)	- - 42,160	
	Trade and other payables	20,707	1,057	-	-	
		96,605	81,830	(23)	42,160	
21.2	Reconciliation of dividends received Accrued to the income statement Non cash dividend received Dividends received			15,144 15,144	5,880 (5,263) 617	
	3.1140.140.1500.100				<u> </u>	
21.3	Reconciliation of taxation paid Charged to the income statement Adjustment for deferred taxation Movement in taxation liability	(21,322) (626) (11,143)	(21,696) 2,299 3,058	<u> </u>	(1,705) (8,006) (5,845)	
	Payments made	(33,091)	(16,339)	<u>-</u>	(15,556)	
21.4	Proceeds on disposal of property, plant & equipment Book value of assets disposed of Profit (loss) on disposal	520 151	444 340		- 35	
	Proceeds received	671	784		35	
21.5	Additions to property, plant and equipment To expand operations - Land and buildings - Plant, equipment and other	713 39,492	5,329 36,771		<u>-</u>	
		40,205	42,100		-	
		40,203	42,100			

At 30 June 2007

22 Financial Instruments

Credit Risk

Potential concentrations of credit risk consist principally of cash and cash equivalents and trade receivables. The group only deposits cash surpluses with major banks of high standing.

Extensive credit evaluations are performed on all prospective customers and on an ongoing basis for existing customers.

The group considers all concentration of credit risk to be adequately provided for at the balance sheet date.

Liquidity Risk

The group manages its liquidity risk by monitoring cash flows and ensuring that adequate liquid funds are available, either in cash or from maintained borrowing facilities, to meet its foreseen needs.

Substantial liquid and near liquid resources were held by the group at the balance sheet date.

Fair Value

The carrying amounts of liquid resources , trade receivables and trade payables approximate their fair value at the balance sheet date.

Interest Rate Risk

Borrowings are secured at the best prevailing rates, the movement of which is monitored and managed on an ongoing basis.

Foreign Exchange Risk

Foreign exchange risk arises on the acquisition of plant and machinery from abroad. Hedging instruments are used to reduce exposure to currency fluctuations.

		GROUP		COMPANY	
		Jun 2007 R'000	Jun 2006 R'000	Jun 2007 R'000	Jun 2006 R'000
23	Commitments				
	Capital				
	Plant	14,210	20,151	-	-
	Land and buildings		200		=
		14,210	20,351		-
	Leases				
	Operating leases on property, plant and equipment	50	26		-
	Due within one year	44	26		-
	Due between one and five years	6	-	•	-
	Financial leases on property, plant and equipment	5,668	9,770	-	-
	Due within one year	3,931	4,291		-
	Due between one and five years	1,737	5,479	•	-
		5,718	9,796	-	-
24	Change in accounting estimate				
	The review of the usesful life of property plant and				
	equipment resulted in a change of accounting estimate for certain plant and machinery and moulds. This change				
	has been applied prospectively with the effect of:				
	Increasing in the depreciation expense	3,051	-		
	Decreasing the deferred tax expense	885	-	-	-

25 Segmental Report

Primary Format - Business Segments R'000	Plastic Operations	Filling Operations	Property Investment	Disposal Group	Unallocated and eliminations	Total
30 June 2007 Revenue	244,753	183,958	11,986	50,254	(63,801)	427,150
Other income	1,849	282	-	50,254	(05,001)	2,131
Costs (excl. depreciation) Depreciation	(167,619) (21,402)	(162,956) (6,782)	(1,998) (2,972)	(52,962) (1,715)	63,801	(321,734) (32,871)
Net Finance Income/(Expenses)	57,581 3,544	14,502 (3,755)	7,016 (1,025)	(4,423) (4,739)		74,676 (5,975)
Net income before tax Taxation	61,125 (19,100)	10,747 (3,136)	5,991 (1,737)	(9,162) 2,651	-	68,701 (21,322)
Net income for the year	42,025	7,611	4,254	(6,511)	-	47,379
Attributable to:						
Equity holders of the parent Minority interest	42,025 -	5,701 1,910	4,247 7	(5,209) (1,302)	-	46,764 615
	42,025	7,611	4,254	(6,511)	-	47,379
Total Assets	274.460	05 575	C2 704	40.000	(FO C40)	770 457
Total Liabilities	234,169 146,050	85,575 59,827	62,391 38,752	48,666 56,983	(58,648) (177,743)	372,153 123,869
Osmital Foresanditores	77 774	5.544	747	047		40.005
Capital Expenditure	33,331	5,544	713	617	-	40,205
30 June 2006						
Revenue	207,976	166,710	11,599	62,147	(47,306)	401,126
Other income Costs (excl. depreciation)	3,244 (136,886)	1,217 (153,720)	54 (1,993)	175 (63,148)	47,306	4,690 (308,441)
Depreciation	(15,364)	(5,243)	(2,754)	(1,310)	47,300	(24,671)
Net Finance Income/(Expenses)	58,970 2,203	8,964 (3,329)	6,906 (957)	(2,136) (2,531)	-	72,704 (4,614)
Net income before tax Taxation	61,173 (19,492)	5,635 (1,239)	5,949 (1,896)	(4,667) 931	-	68,090 (21,696)
Net income after tax	41,681	4,396	4,053	(3,736)	-	46,394
Attributable to:						
Equity holders of the parent Minority interest	41,681 -	1,697 2,699	4,046 7	(1,350) (2,386)	-	46,074 320
	41,681	4,396	4,053	(3,736)		46,394
Total Assets	212,367	71,760	62,979	47,912	(76,072)	318,946
Total Liabilities	146,374	47,284	43,593	49,717	(177,906)	109,062
Capital Expenditure	10,444	19,950	5,329	6,377	_	42,100
Suprem Experience	10,744	10,000	3,523	0,077		72,100

DECLARATION OF ORDINARY DIVIDEND

Notice is hereby given that the directors will meet in October 2007 to consider the declaration of a final dividend in respect of the 2007 financial year.

By order of the Board

L V ROWLES Secretary Ottery 25 September 2007

NOTICE OF ANNUAL GENERAL MEETING

Notice is hereby given that the seventeenth Annual General Meeting of shareholders of the company will be held at the company's head office, Harris Drive, Ottery, Cape at 09h00 on Monday, 26 November 2007 for the purposes of considering and passing, with or without modification, the resolutions set out below, and to transact any other business as may be transacted at an annual general meeting:

1 Ordinary Resolution Number One (Approval of Annual Financial Statements)

"Resolved that the Annual Financial Statements of the company for the year ended 30 June 2007, be and are hereby approved."

2 Ordinary Resolution Number Two (Approval of directors emoluments)

"Resolved that the directors emoluments as reflected in the Annual Financial Statements of the company for the year ended 30 June 2007, be and are hereby approved."

2 Ordinary Resolution Number Two (Re-election of Director)

"Resolved that Mr M Brain, who retires as a director in terms of the company's articles of association, but being eligible, and who offers himself for re-election, be and is hereby re-elected as director of the company."

3 Ordinary Resolution Number Three (Re-election of Director)

"Resolved that Mr MS Parker, who retires as a director in terms of the company's articles of association, but being eligible, and who offers himself for re-election, be and is hereby re-elected as director of the company."

4 Ordinary Resolution Number Four (Unissued shares under control of Directors)

"Resolved that the authorised but unissued ordinary shares in the share capital of the company, be and are hereby placed under the control and authority of the Directors, to allot and issue, at such prices and to such persons and on such terms. as they deem fit."

5 Special Resolution Number One (General authority to repurchase shares)

"Resolved that the Company hereby approves, as a general approval contemplated in sections 85(2) and 85(3) of the Companies Act, 1973 as amended ("the Act"), the acquisition by the Company from time to time of the issued ordinary shares of the Company, upon such terms and conditions and in such amounts as the directors of the Company from time to time may determine, but subject to the articles of association of the Company, the provisions of the Act and the Listings Requirements from time to time of the JSE Securities Exchange South Africa ("JSE"), and:

- 5.1 any such acquisition of ordinary shares shall be implemented on the open market of the JSE on terms determined by the board of directors of the Company;
- 5.2 this general authority shall only be valid until the Company's next annual general meeting, provided that it shall not extend beyond 15 (fifteen) months from the date of passing of this Special Resolution Number One;
- 5.3 a paid press announcement will be published as soon as the Company has acquired ordinary shares constituting, on a cumulative basis, 3% (three percent) of the number of ordinary shares in issue prior to the acquisition pursuant to which the 3% (three percent) threshold is reached, which announcement shall contain full details of such
- 5.4 acquisitions of ordinary shares in the aggregate in any one financial year may not exceed 20% (twenty percent) of the Company's issued ordinary share capital from the date of the grant of this general authority;
- 5.5 in determining the price at which the Company's shares are acquired by the Company in terms of this general authority, the maximum premium at which such ordinary shares may be acquired will be 10% (ten percent) of the weighted average of the market price at which such ordinary shares are traded on the JSE, as determined over the 5 (five) trading days immediately preceding the date of the repurchase of such ordinary shares by the Company;
- 5.6 the consolidated assets of the Company, valued in accordance with International Financial Reporting Standards, will be in excess of the consolidated liabilities of the Company;
- 5.7 the Company shall have adequate capital; and
- 5.8 the working capital of the Company will be adequate for the Company's next year's operations."

5 Special Resolution Number One (continued)

Statement by the board of directors of the Company

Pursuant to and in terms of the Listings Requirements of the JSE, the directors of the Company hereby state that:

- a. the intention of the directors of the Company is to utilise the authority if at some future date the cash resources of the Company are in excess of it's requirements. In this regard the directors will take account of, inter alia, an appropriate capitalisation structure for the Company, the long-term cash needs of the Company and will ensure that any such utilisation is in the interests of shareholders;
- b. the method by which the Company intends to re-purchase it's shares, the maximum number of shares to be repurchased and the date on which such re-purchase will take place, has not yet been determined; and
- c. after considering the effect of a maximum permitted re-purchase of shares, the company is, at the date of this notice convening the fifteenth annual general meeting of the Company, unable to fully comply with paragraph 5.133 (c) (referred to below) of the Listings Requirements of the JSE, however, at the time that the contemplated repurchase is to take place, the directors of the Company will ensure that:

the Company will be able to repay its debts;

the consolidated assets of the Company, valued in accordance withinternational Financial Reporting Standards, will be in excess of consolidated liabilities of the Company;

the issued capital of the Company will be adequate for the purposes of the business of the Company and its subsidiaries for the next twelve months; and

the working capital available to the Company and its subsidiaries will be sufficient for the Company's requirements for the next twelve months.

6 Ordinary Resolution Number Five (Director's authority to negotiate and sign)

"Resolved that any one of the directors of the Company be and are hereby authorised to negotiate on behalf of the Company and sign all such documents and do all such things as may be necessary for or incidental to the registration or implementation of the resolutions set out in this notice convening the annual general meeting at which this Ordinary Resolution Number Five is considered."

7 Ordinary Resolution Number Six (Reappointment of auditors)

"Resolved that Mazars Moores Rowland be and are hereby reappointed as auditors until the conclusion of the next annual general meeting of the company."

Proxies

A proxy, who need not be a Bowler Metcalf shareholder, may be appointed to attend, speak and vote at the annual general meeting in the place of a shareholder who is entitled to attend and vote at the annual general meeting and who is not in a position to attend the annual general meeting.

A proxy may only be appointed by a Bowler Metcalf shareholder who falls within one of the following categories:

- a certificated shareholder: or
- CSDP nominee companies, stockbrokers' nominee companies and dematerialised shareholders who have elected "own name" registration.

A form of proxy is attached for the convenience of such a shareholder. The form of proxy should be completed and returned so as to reach the transfer secretaries, Computershare Investor Services 2004 (Pty) Limited, 70 Marshall Street, Johannesburg (P O Box 61051, Marshalltown, 2107, 2000) by 09h00 on Friday 23 November 2007. If a form of proxy is not received by such date, it may be handed to the chairman of the general meeting not later than 10 minutes before the commencement of the annual general meeting.]

Dematerialised shareholders other than dematerialised shareholders with "own name" registration who are unable to attend the annual general meeting and wish to be represented thereat must provide their CSDP or stockbroker with their voting instruction in terms of the safe custody agreement entered into between themselves and the CSDP or stockbroker in the manner and time stipulated therein.

Dematerialised shareholders other than dematerialised shareholders with "own name" registration who wish to attend the general meeting must instruct their CSDP or stockbroker to issue them with the necessary authority to attend.

By order of the board

L V ROWLES

Ottery

Secretary

25 September 2007

BOWLER METCALF LIMITED

(Incorporated in the Republic of South Africa) (Registration number 1972/005921/06) Share Code: BCF ISIN: ZAE000030797) ("Bowler Metcalf" or "the Company")

FORM OF PROXY

FOR USE BY CERTIFICATED AND OWN NAME DEMATERIALISED SHAREHOLDERS AT THE ANNUAL GENERAL MEETING OF SHAREHOLDERS
TO BE HELD AT 09:00 ON MONDAY 26 NOVEMBER 2007 AT THE COMPANY'S HEAD OFFICE HARRIS DRIVE OTTERY CAPE TOWN

Note: Dematerialised shareholders v	Y, 26 NOVEMBER 2007 AT THE COMPANY'S I	orm. Dematerialis	ed shareholder	s without own nar	ne registration who
by the CSDP or broker for instruct	eneral meeting, must provide their CSDP or broke ions of this nature as specified in the custody a kker to vote in accordance with such instructions a	agreement entere	d into between		
I/We					
·					
of					
being the registered holder/s of		ordinary shares in Bowler Metcalf, appoint (see note 1):			
1.	of	or, failing him/her,			
_					
2.	of	or, failing him/her,			
3. the chairman of the annual genera	I meeting,				
considering and, if deemed fit, passin	my/our behalf at the general meeting which wil g, with or without modification, the resolutions to n from voting in respect of the ordinary shares re	be proposed there	eat and at any a	djournment there	of; and to vote for o
		Г	For	Against	Abstain
Ordinary resolution number one (A			•		
Ordinary resolution number two (A					
Ordinary resolution number two (r					
Ordinary resolution number three					
Ordinary resolution number five (r					
Ordinary resolution number four (Unissued shares under the control of Directors)					
Special resolution number one (Ge					
Ordinary resolution number five (Directors authority to negotiate and sign)					
Ordinary resolution number six (Re	eappointment of auditors)				
Signed at	on				
Signature					
Signature					
Each shareholder is entitled to appoin the annual general meeting.	nt one or more proxy(ies) (who need not be share	holders of the Co	ompany), to atte	nd, speak and vo	te in his/her stead a

Please read the notes on the reverse side hereof.

Notes:

- A shareholder may insert the name or names of two alternative proxies of the shareholder's choice in the space provided, with or without deleting "the chairman of the annual general meeting". The person whose name appears first on the form of proxy and whose name has not been deleted will be entitled to act as proxy to the exclusion of those whose names follow.
- A shareholder's instructions to the proxy must be indicated by the insertion of the relevant number of votes exercisable by that shareholder in the appropriate space provided and the manner in which that shareholder wishes to vote. Failure to comply herewith will be deemed to authorise the proxy to vote at the annual general meeting as he/she deems fit in respect of the shareholder's votes exercisable thereat, but where the proxy is the chairman, failure to so comply will be deemed to authorise the chairman to vote in favour of the special resolutions and ordinary resolution. A shareholder or his/her proxy is not obliged to use all the votes exercisable by the shareholder or by the proxy.
- Forms of proxy must be lodged at or posted to the transfer secretaries, Computershare Investor Services 2004 (Proprietary) Limited, 70 Marshall Street, Johannesburg, 2001 (PO Box 61051, Marshalltown, 2107), to be received by no later than 09:00 on Wednesday 25 October 2006.
- 4 The completion and lodging of this form of proxy will not preclude the shareholder from attending the general meeting and speaking and voting in person thereat to the exclusion of any proxy appointed in terms hereof.
- This form of proxy shall be valid for any adjournment of the general meeting as well as for the general meeting to which it relates, unless the contrary is stated therein.
- A vote cast or act done in accordance with the terms of a form of proxy shall be deemed to be valid, notwithstanding:
 - the previous death, insanity, or any other legal disability of the person appointing the proxy; or
 - the revocation of the proxy; or
 - the transfer of a share in respect of which the proxy was given,

unless notice as to any of the abovementioned matter shall have been received by the Company at its registered office or by the chairman of the general meeting at the place of the general meeting if not held at the registered office, before the commencement or resumption (if adjourned) of the general meeting at which the vote was cast or the act was done or before the poll on which the vote was cast.

- 7 The authority of a person signing this form of proxy:
- 7.1 under a power of attorney; or
- 7.2 on behalf of a company, must be attached to the form of proxy unless the full power of attorney has already been received by the transfer secretaries.
- 8 Where shares are held jointly, all joint holders must sign.
- 9 The chairman of the annual general meeting may accept or reject any form of proxy which is completed and/or received, other than in accordance with these notes and instructions, provided that the chairman is satisfied as to the manner in which the shareholder wishes to vote.